BAT54-V, BAT54A-V, BAT54C-V, BAT54S-V



Vishay Semiconductors

Small Signal Schottky Diodes, Single and Dual

RoHS

COMPLIANT

Features

- · These diodes feature very low turn-on voltage and fast switching
- These devices are protected by a PN junction guard ring against excessive such as electrostatic voltage, discharges
- AEC-Q101 gualified
- · Compliant to RoHS directive 2002/95/EC and in accordance to WEEE 2002/96/EC

Mechanical Data

Case: SOT-23

Weight: approx. 8.8 mg

Packaging codes/options:

GS18/10K per 13" reel (8 mm tape), 10K/box GS08/3K per 7" reel (8 mm tape), 15K/box

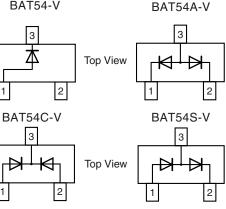


BAT54-V

3

本

3



Parts Table

Part	Ordering code	Type marking	Remarks
BAT54-V	BAT54-V-GS18 or BAT54-V-GS08	L4	Tape and reel
BAT54A-V	BAT54A-V-GS18 or BAT54A-V-GS08	L42	Tape and reel
BAT54C-V	BAT54C-V-GS18 or BAT54C-V-GS08	L43	Tape and reel
BAT54S-V	BAT54S-V-GS18 or BAT54S-V-GS08	L44	Tape and reel

18034

Absolute Maximum Ratings

T_{amb} = 25 °C, unless otherwise specified

Parameter	Test condition	Symbol	Value	Unit	
Repetitive peak reverse voltage		V _{RRM}	30	V	
Forward continuous current		١ _F	200 ¹⁾	mA	
Repetitive peak forward current		I _{FRM}	300 ¹⁾	mA	
Surge forward current current	t _p < 1 s	I _{FSM}	600 ¹⁾	mA	
Power dissipation		P _{tot}	230	mW	

Note

¹⁾ Device on fiberglass substrate, see layout on next page.

Thermal Characteristics

T_{amb} = 25 °C, unless otherwise specified

Parameter	Test condition	Symbol	Value	Unit
Thermal resistance junction to ambient air		R _{thJA}	430 ¹⁾	K/W
Junction temperature		Tj	125	C°
Storage temperature range		T _{stg}	- 65 to + 150	C°

Note

¹⁾ Device on fiberglass substrate, see layout on next page.

VISHAY,

Vishay Semiconductors

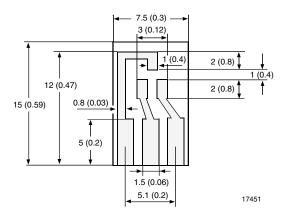
Electrical Characteristics

T_{amb} = 25 °C, unless otherwise specified

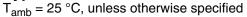
Parameter	Test condition	Symbol	Min.	Тур.	Max.	Unit
Reverse Breakdown voltage	$I_R = 100 \ \mu A \ (pulsed)$	V _(BR)	30			V
Leakage current	Pulse test t _p < 300 μ s, δ < 2 % at V _R = 25 V	I _R			2	μΑ
	I_{F} = 0.1 mA, t_{p} < 300 $\mu\text{s},$ δ < 2 %	V _F			240	mV
	$I_{\rm F}$ = 1 mA, $t_{\rm p}$ < 300 $\mu s,\delta$ < 2 %	V _F			320	mV
Forward voltage	I_{F} = 10 mA, t_{p} < 300 µs, δ < 2 %	V _F			400	mV
	I_{F} = 30 mA, t_{p} < 300 $\mu\text{s},\delta$ < 2 %	V _F			500	mV
	I_F = 100 mA, t_p < 300 µs, δ < 2 %	V _F			800	mV
Diode capacitance	V _R = 1 V, f = 1 MHz	CD			10	pF
Reverse recovery time	$I_F = 10 \text{ mA to } I_R = 10 \text{ mA},$ $i_R = 1 \text{ mA}, R_L = 100 \Omega$	t _{rr}			5	ns

Layout for R_{thJA} test

Thickness: Fiberglass 1.5 mm (0.059 in.) Copper leads 0.3 mm (0.012 in.)



Typical Characteristics



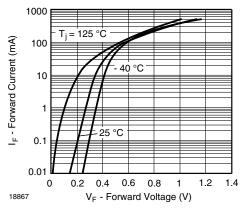


Figure 1. Typical Forward Voltage Forward Current vs. Various Temperatures

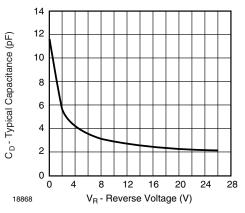
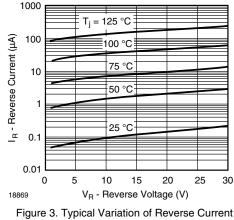


Figure 2. Diode Capacitance vs. Reverse Voltage V_R



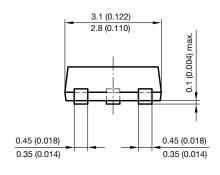
BAT54-V, BAT54A-V, BAT54C-V, BAT54S-V

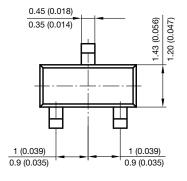
Vishay Semiconductors



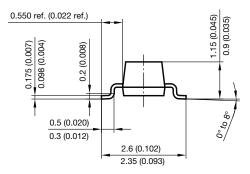
vs. Various Temperatures

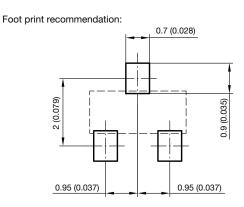
Package Dimensions in millimeters (inches): SOT-23





Document no.: 6.541-5014.01-4 Rev. 8 - Date: 23.Sept.2009 17418



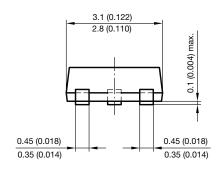


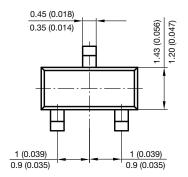
Vishay Semiconductors

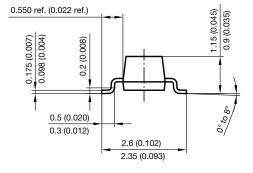
SOT-23



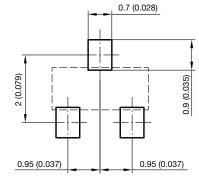
PACKAGE DIMENSIONS in millimeters (inches)







Foot print recommendation:



Document no.: 6.541-5014.01-4 Rev. 8 - Date: 23.Sept.2009 17418



Vishay

Disclaimer

ALL PRODUCT, PRODUCT SPECIFICATIONS AND DATA ARE SUBJECT TO CHANGE WITHOUT NOTICE TO IMPROVE RELIABILITY, FUNCTION OR DESIGN OR OTHERWISE.

Vishay Intertechnology, Inc., its affiliates, agents, and employees, and all persons acting on its or their behalf (collectively, "Vishay"), disclaim any and all liability for any errors, inaccuracies or incompleteness contained in any datasheet or in any other disclosure relating to any product.

Vishay makes no warranty, representation or guarantee regarding the suitability of the products for any particular purpose or the continuing production of any product. To the maximum extent permitted by applicable law, Vishay disclaims (i) any and all liability arising out of the application or use of any product, (ii) any and all liability, including without limitation special, consequential or incidental damages, and (iii) any and all implied warranties, including warranties of fitness for particular purpose, non-infringement and merchantability.

Statements regarding the suitability of products for certain types of applications are based on Vishay's knowledge of typical requirements that are often placed on Vishay products in generic applications. Such statements are not binding statements about the suitability of products for a particular application. It is the customer's responsibility to validate that a particular product with the properties described in the product specification is suitable for use in a particular application. Parameters provided in datasheets and/or specifications may vary in different applications and performance may vary over time. All operating parameters, including typical parameters, must be validated for each customer application by the customer's technical experts. Product specifications do not expand or otherwise modify Vishay's terms and conditions of purchase, including but not limited to the warranty expressed therein.

Except as expressly indicated in writing, Vishay products are not designed for use in medical, life-saving, or life-sustaining applications or for any other application in which the failure of the Vishay product could result in personal injury or death. Customers using or selling Vishay products not expressly indicated for use in such applications do so at their own risk and agree to fully indemnify and hold Vishay and its distributors harmless from and against any and all claims, liabilities, expenses and damages arising or resulting in connection with such use or sale, including attorneys fees, even if such claim alleges that Vishay or its distributor was negligent regarding the design or manufacture of the part. Please contact authorized Vishay personnel to obtain written terms and conditions regarding products designed for such applications.

No license, express or implied, by estoppel or otherwise, to any intellectual property rights is granted by this document or by any conduct of Vishay. Product names and markings noted herein may be trademarks of their respective owners.